OVERVIEW OF THE SOUTH AFRICAN SAND AND AGGREGATE INDUSTRY, 2008

DIRECTORATE: MINERAL ECONOMICS





OVERVIEW OF SOUTH AFRICAN SAND AND AGGREGATE INDUSTRY,

2008

DIRECTORATE: MINERAL ECONOMICS

Compiled by: Dinesh Naidoo (email: dinesh.naidoo@dme.gov.za)

Issued by and obtainable from
The Director: Mineral Economics, Mineralia Centre,
234 Visagie Street, Pretoria 0001, Private Bag X59, Pretoria 0001
Telephone (012) 317-8538, Telefax (012) 320-4327
Website: http://www.dme.gov.za

DEPARTMENT OF MINERAL RESOURCES

Director-General Adv. S Nogxina

MINERAL POLICY AND PROMOTION BRANCH

Deputy Director General Ms. PN Zikalala

MINERAL PROMOTION CHIEF DIRECTORATE

Chief Director: Mineral Promotion Mr. S Sikhosana

DIRECTORATE: MINERAL ECONOMICS

Director Mr. M Mabuza

Deputy Director: Industrial Minerals Ms. N Dlambulo

PUBLISHED IN 2008.

WHEREAS THE GREATEST CARE HAS BEEN TAKEN IN THE COMPILATION OF THE CONTENTS OF THIS PUBLICATION, THE DEPARTMENT OF MINERALS AND ENERGY DOES NOT HOLD ITSELF RESPONSIBLE FOR ANY ERRORS OR OMISSIONS.

ISBN: 1-919927-44-1 COPYRIGHT RESERVED

TABLE OF CONTENTS

1.	INTRODUCTION	1
2.	OCCURRENCE OF SAND AND AGGREGATE IN SOUTH AFRICA	1
3.	PRODUCTION PROCESS	2
4.	OWNERSHIP, BEE AND SMALL SCALE MINING	3
	4.1.OPPORTUNITIES FOR SMALL SCALE MINERS	4
5.	SUPPLY, DEMAND AND PRICES	5
6.	EMPLOYMENT	7
6.	ENVIRONMENTAL IMPACT	7
7.	LICENSING PROCESS	8
8.	OUTLOOK	8
9.	REFERENCES	9
10.	USEFUL ADDRESSES	0
	LIST OF FIGURES	
Figu	re 1: Basic flow diagram of the sand and aggregate industry	.3
Figu	re 2: Industry and company structure	. 4
Figu	re 3: South African sales of sand and aggregate by volume, 1999 - 2007	. 5
Figu	re 4: South African sales of sand and aggregate, by value, 1999 - 2007	. 6
Figu	re 5: Average unit prices of sand and aggregate, 1999 - 2007	. 6
Figu	re 6: South Africa's aggregate and sand employment and remuneration, 2000 – 2007	. 7

1. INTRODUCTION

What is sand and aggregate?

Aggregate refers to the different sizes of stone that are used in the building, construction and road-making industries while sand is the collective name given to finer grain size components. Ninety percent of sand will pass through a square sieve with an aperture size of 4,75mm, whilst at least ninety percent of the coarse stone will be retained by such a sieve.

The widespread use of aggregate results not only from its general availability but also from economic considerations. Aggregate of good quality is commonly available near the site of use at relatively low cost. Because the profitable exploitation of aggregate is very sensitive to transport costs, quarries were traditionally located on the outskirts of cities and towns. In numerous instances, these deposits have been depleted and new sources further away had to be found, often resulting in greater transportation costs. Urban development itself has, in recent times, been responsible for the rapid depletion of readily available deposits.

Hard rock aggregate quarries are often located on the slopes of hills and mountains, usually resulting in the defacing of areas of natural scenic beauty. Growing environmental awareness increasingly influences the exploitation of such resources in localities of this nature.

2. OCCURRENCE OF SAND AND AGGREGATE IN SOUTH AFRICA

Where are sand and aggregate deposits located? How much do we have?

In South Africa, various rock types are available for aggregates and concrete aggregate is usually found in abundance around most of the major centres of development. The three main groups of coarse aggregate are:

- Igneous rocks Andesite, basalt, dolerite, felsite, gabbro, granite, granodiorite, norite, rhyolite and syenite.
- Metamorphic rocks Granite-gneiss, granulite, hornfels, quartzite and slate.
- Sedimentary rocks Quartzite, sandstone, greywacke, shale and tillite.

A good concrete aggregate must be clean, chemically inert, durable, hard, homogenous, and roughly cubic in shape after crushing and of a size grade suitable to make concrete of the desired physical qualities. Unlike many other countries, naturally occurring gravel suitable for use as aggregate is very rare in South Africa.

Natural sand consists of loose grains which result from the chemical weathering and/or physical breakdown of rocks. The range of particle sizes is dependent on the original texture of the source rock and the state and degree of weathering and breakdown. Sand accumulates in rivers, on beaches, in dunes and in valleys between mountains. Natural sands include alluvial/eluvial sands, aeolian/windblown sands and marine/beach sands. Each of these sands has its own characteristic properties which are determined by factors such as origin and mode of transport.

Manufactured sand is produced by the mechanical crushing or milling of rock and gravel. Mine-dump sand can also be classified as manufactured sand, being a waste product in the mining industry.

3. PRODUCTION PROCESS

How is aggregate and sand produced?

Most hard rock material used to produce coarse aggregate is sourced from open pit quarries and waste dumps. Quarrying usually requires drilling and blasting, after which the rock is extracted by means of bulldozers and draglines. The broken rock is transported to a processing facility and the material goes through several stages of crushing and sizing. In some instances, blending is necessary to produce a specific customer specification (Figure 1).

Natural sand is usually mined with conventional earth-moving equipment. The quality and final use of the sand usually determine the amount of processing necessary. Washing and screening are used in some instances to produce a better quality sand.

It is now a common practice to further beneficiate the aggregate into:

- Ready-mix concrete,
- Asphalt,
- Bricks and paving material.

Quarrying Beneficiation (optional) **Drilling and** blasting Ready-mix concrete via on-site batching plants Crushing **AGGREGATE** Asphalt via on-site asphalt plants Screening Brick and paving manufacturing plants **Blending** (optional) Washing (optional during plant process)

Figure 1: Basic flow diagram of the sand and aggregate industry

4. OWNERSHIP, BEE AND SMALL SCALE MINING

What is the structure of the industry, BEE compliance and opportunities for small scale mining?

The sand and aggregate industry comprises some 421 registered operating quarries in South Africa. About 335 quarry operators submit production returns to the DME. According to ASPASA the DME statistics represents approximately 50 percent of all sand and aggregate producers in South Africa, and about 75 percent of total volume. There are various reasons for the difference between the DME and ASPASA estimates and the DME is proactively engaging with ASPASA to address the issue.

The leading sand and aggregate operators are:

- Lafarge (subsidiary of Lafarge International, empowerment partner Sinako Consortium).
- Holcim (owned by a consortium of empowerment companies (85%) and Holcim International (15%)),

- Afrimat (empowerment partner Kwezi Mining, Mega Oils and staff trust),
- Wearne (empowerment partners Moseme, B Mkhonto and staff),
- NPC (Natal Portland Cement) Aggregate (subsidiary of CIMPOR Cimentos de Portugal and empowerment partner National African Women's Alliance (NAWA))

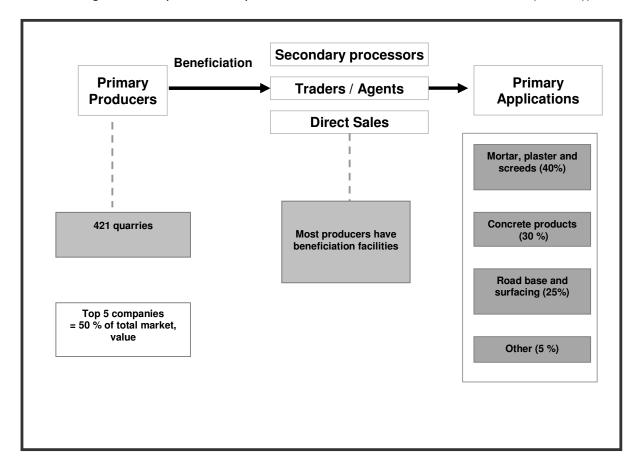


Figure 2: Industry and company structure

4.1. OPPORTUNITIES FOR SMALL SCALE MINERS

Potential opportunities for small scale miners exist in the following areas:

- Waste from underground mining operations e.g. gold and platinum mines, are suitable for beneficiation into good quality aggregate and sand for concrete and roads,
- Slag and ash formed as by-products from power generation, the iron and steel and petroleum industries have potential for the provision of aggregate,
- "Used" concrete and asphalt can be recycled for use as aggregate in road building

5. SUPPLY, DEMAND AND PRICES

What are drivers for the industry?

Sales of sand and aggregate have increased exponentially from 2003 to 2007, both in volume and value terms (Figure 3 and 4). This was attributed to strong growth in the construction sector which showed double digit growth since 2004, driven by various projects around the country such as the:

- Unprecedented residential property market development,
- Gautrain project,
- Construction and refurbishments of stadiums for the 2010 World Cup,
- Eskom's new powerstations,
- Airports Company of South Africa (ACSA) upgrade,
- Upgrade of railway infrastructure,
- Coega Industrial Development Zone,
- N2 Gateway Project,
- Richards Bay Durban corridor (including the Dube Tradeport),
- Construction of the King Shaka Airport.

Prices of coarse and fine aggregate have exhibited annual average growth of 8,5 percent and 12 percent respectively (Figure 5).

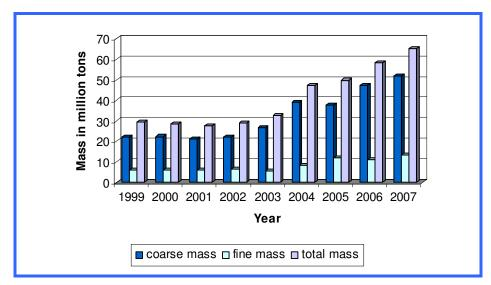


Figure 3: South African sales of sand and aggregate by volume, 1999 - 2007

(Source: Directorate Mineral Economics)

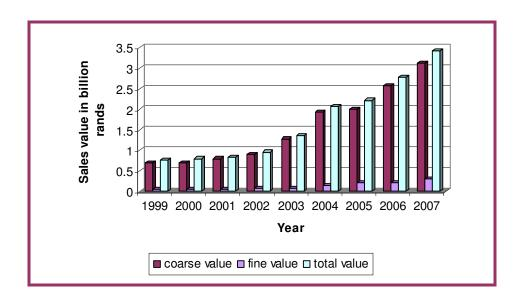


Figure 4: South African sales of sand and aggregate, by value, 1999 - 2007 (Source: Directorate Mineral Economics)

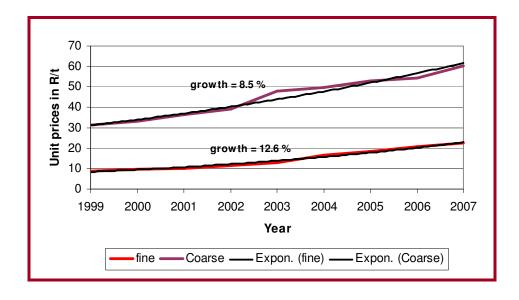


Figure 5: Average unit prices of sand and aggregate, 1999 - 2007 (Source: Directorate Mineral Economics)

· ·

6. EMPLOYMENT

During the past five years, employment in the sand and aggregate industry increased by 11,3 percent and remuneration by 21,2 percent (Figure 6), attributed to improved data collection and the boom in the construction sector.

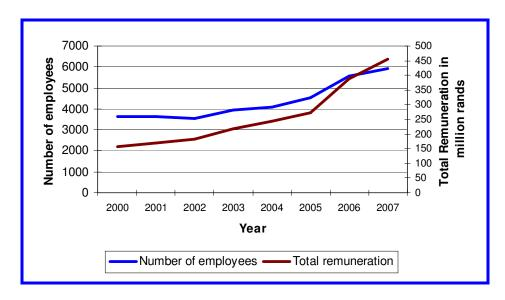


Figure 6: South Africa's aggregate and sand employment and remuneration, 2000 – 2007 (Source: Directorate Mineral Economics)

6. ENVIRONMENTAL IMPACT

What are the environmental impacts?

Some of the environmental disturbances created by quarrying is caused directly by engineering activities during aggregate extraction and processing. The most obvious impact of quarrying is a change in geomorphology and conversion of land use, with associated change in visual scene. The major impact may be accompanied by loss of habitat, noise, dust, vibration, erosion and dereliction of the mined site. Some of the impacts are short lived and most are easy to predict and observe. Most engineering impacts can be controlled, mitigated, kept at tolerable levels and restricted to the immediate vicinity of the aggregate operation by employing responsible operational practices that use available engineering techniques and technology.

The Aggregate and Sand Producers Association (ASPASA) is an industry association that represents affiliated sand and aggregate companies, with the purpose of setting standards and guidelines with regard to health, safety and environment, technical, transport and health

issues, and to promote the sector. ASPASA employs an auditing process that ensures that member companies comply with their standards.

7. LICENSING PROCESS

What is the procedure to start a quarry?

All mineral and mining operations in South Africa are regulated in terms of the Mineral and Petroleum Resources (MPRDA), Act 28 of 2002, with health and safety aspects being regulated by the Mine Health and Safety Act (MHS-A), Act 29 of 1996. These Acts are administered by the Regional Managers and Principal Inspector of Mines in the respective Regional Office.

Before a quarry can be established, all the regulatory procedures as laid out in the aforementioned Acts must be followed. These include securing the rights to the minerals (rock source), completing an Environmental Impact Assessment (EIA) and Environmental Management Programme (EMP) to mitigate or minimise the resultant environmental impacts. The EMP will include a rehabilitation plan for the mine on closure and detail as to how this will be funded. All the necessary EIA and EMP documentation is submitted to the authorities in support of the application for the mining license. If a license is granted the recovery of the mineral/rock through mining can begin.

All applications for prospecting/mining rights/permits must be addressed to the Regional Manager in the Province where the prospecting/mining operation is located.

8. OUTLOOK

Where to for the industry?

The South African economy is projected to grow at 4,5 percent in 2008, 4,2 percent in 2009 and 4,6 percent in 2010. Forecasts have been revised downwards on the back of the downturn in the global economy, Eskom's energy supply challenges in the short term and rising inflation in South Africa. However, government has put in place measures to address the electricity situation and this is likely to be solved when new power stations are brought on stream. Although the robust growth of the economy, over the last five years is expected to be tempered in the short term the country has a solid platform to grow beyond this period which presents opportunities for small scale miners.

Growth in the construction sector is expected to continue in the short term, albeit at decreased rates compared to that over the last 5 years, with more than R1,2 trillion flowing through construction and linked sectors (2007 – 2009). Total demand for cement in the construction sector, from 2007 to 2015 is expected to compound to 55 146 kt, with an annual peak of 11 474 kt in 2008. An average ratio of 9:1 can be used for estimating the sand and aggregate to cement sales ratio. A considerable amount of aggregate is used on its own, for example in asphalt and road base layers.

The Aggregate and Sand Producers Association (ASPASA) predicts that annual supply capacity of sand and aggregate used in construction projects from 2006 to 2016 to grow at an average annual rate of 1,5 percent from 2008 to 2016

9. REFERENCES

Bolen, W., 2007, Sand and Aggregate Review, USGS [pdf]. Internet. http://www.usgs.gov.

Directory D1/2008. Operating mines and quarries and Mineral processing plants in the Republic of South Africa, 2008 Department of Mineral and Energy.

Pienaar, N., An Industry Position Paper on Sustainable Development, ASPASA.

D14/2006 Producers of Sand an Aggregate in the Republic of South Africa, 2006 Department of Mineral and Energy

South Africa's Mineral Industry 2006/2007 South Africa. Department of Minerals and Energy. Pretoria: Directorate Mineral Economics

10. USEFUL ADDRESSES

DEPARTMENT OF MINERALS AND ENERGY HEAD OFFICE

The Director-General Private Bag X59 0001 Pretoria

www.dme.gov.za

Mineralia Centre 234 Visagie Street

Pretoria

Tel: +27 (0) 12 317 8000 Telefax:+27 (0) 12 320 4327 Telefax: +27 (0) 12 322-4864

MINERAL REGULATION REGIONAL DIRECTORATES

Regional Manager: Mineral Regulation - Eastern Cape

Private Bag X6076 6000 Port Elizabeth Fidelity House 6th, 13th, 14th Floor 190 Govan Mbeki Avenue

Port Elizabeth

Tel: +27 (0) 41 585 3862/4/6 Telefax: +27 (0) 41 585 3881

Regional Manager: Mineral Regulation - Free State

Private Bag X33

9460 Welkom

Prestasi Building

cnr Ryk and De Kaap Streets

Welkom

Tel: +27 (0) 57 391 1300 Telefax: +27 (0) 57 357 6003

Regional Manager: Mineral Regulation - Gauteng

Private Bag X5 2017 Braamfontein 209 Smit Street Braamfontein

2017

Tel: +27 (0) 11 358 9700 Telefax: +27 (0) 11 339 1858

Regional Manager: Mineral Regulation - KwaZulu/Natal

Private Bag X 54307

4000 Durban

Durban bay House 333 Smith Street

Durban

Tel: +27 (0) 31 333 - 9426 Telefax: +27 (0) 31 301 - 6950

Regional Manager: Mineral Regulation - Mpumalanga

Private Bag X7279 1035 Witbank Receiver of Revenue Building cnr Paul Kruger and Botha Avenue

Witbank

Tel: +27 (0) 13 656 1448 Telefax: +27 (0) 13 690 3288

Regional Manager: Mineral Regulation - Northern Cape

Private Bag X6093 8300 Kimberley Liberty Building 29-31 Currey Street

Kimberley

Tel: +27 (0) 53 830 0800 Telefax: +27 (0) 53 832 5631

Regional Manager: Mineral Regulation – Limpopo

Private Bag X9467 0700 Polokwane 101 Dorp Street Polokwane 0699

Tel: +27 (0) 15) 287 4700 Telefax: +27 (0) 15) 287 4729

Regional Manager: Mineral Regulation - North-West

Private Bag A1 2570 Klerksdorp Senwes Hoofkantoor, No 1 Charl De Klerk Straat

Klerksdorp

Tel: +27 (0) 18) 464 1631

Telefax: +27 (0) 18) 462 9036 / 9039

Regional Manager: Mineral Regulation - Western Cape

Private Bag X9 8012 Roggebaai Customs House, 4th Floor Lower Heerengracht Road Foreshore

Cape Town

Tel: +27 (0) 21) 419 6105 Telefax: +27 (0) 21) 419 6260

Regional Manager: Mineral Regulation - Rustenburg

PO Box 150 0309 Tlhabane Tlabane House

Tlhabane Shopping Centre

Thlabane

Tel: +27 (0) 14) 565 6417 Telefax: +27 (0) 14) 565 6424

Regional Manager: Mineral Regulation - Springbok

Private Bag x14 8240 Springbok Andia Building Voortrekker Street Springbok

Tel: +27 (0) 27) 712 2546 / 712 - 1957 Telefax: +27 (0) 27) 712 1959

ASSOCIATED GOVERNMENT DEPARTMENTS

Department of Environmental Affairs and Tourism Private Bag X447 www.environment.gov.za 0001, Pretoria

rism Fedsure Forum Building ment.gov.za North Tower

Cnr van der Walt & Pretorius Street

Tel: +27 (0) 12 310 3911 Fax: +27 (0) 12 322 2682

Department of Land Affairs

Private Bag X 833 0001, Pretoria

www.land.pwv.gov.za

Cnr Jacob Mare & Paul Kruger Street

Pretoria

Tel: +27 (0) 12 312 8911 Fax: +27 (0) 12 312 8066

Department of Trade and Industry

Private Bag X84

www.thedti.gov.za

0001 Pretoria

DTI Campus - Block E

Cnr Esselen & Meintjies Streets

Sunnyside, Pretoria

Tel: +27 (0) 861 843 384

Telefax: +27 (0) 12) 394-4612 / 0517

Department of Water Affairs and Forestry

www.dwaf.co.za

Sedibeng Building 185 Schoeman Street

Pretoria

Tel: +27 (0) 12 336 7500 +27 (0) 12 326 2715 Fax:

Statistics South Africa

Private Bag X44

0001, Pretoria

www.statssa.gov.za

170 De Bruyn Park

Pretoria

Tel: +27 (0) 12 310 8911

Fax: +27 (0) 12 310 8500/8495

STATE OWNED ENTERPRIZES

Council for Geoscience Private Bag X112

0001 Pretoria

www.geoscience.org.za

280 Pretoria Road

Silverton

Pretoria

+27 (0) 12 841 1911 Tel: Telefax: +27 (0) 12 841 1221

CSIR

P O Box 395 0001 Pretoria

Meiring Naude Road www.csir.co.za

Brummeria

Pretoria, 0184

+27 (0) 12 841 2911 Telefax +27 (0) 12 349 1153

Mine Health and Safety Council

Private Bag X63 Braamfontein

2017

www.mhsc.org.za

2nd Floor Braamfontein Centre

23 Jorissen Street Braamfontein

Johannesburg

+27 (0) 11 358 9180 Tel: Fax: +27 (0) 11 403 1821

Mining Qualifications Authority

Private Bag X 118 Marshalltown

2107

74-80 Marshall Street www.mqa.org.za Union Corporation Building

5th Floor Marshalltown

Johannesburg

Tel: +27 (0) 11 832 1022 Fax: +27 (0) 11 832 1027

Mintek

www.mintek.co.za

200 Malibongwe Drive

Randburg

Private Bag X3015 2125 Randburg

Tel: +27 (0) 11 709 4111 Telefax: +27 (0) 11 793 2413

The Industrial Development Corporation of SA Ltd (IDC) www.idc.co.za

P O Box 784055 2146 Sandton 19 Fredman Drive

Sandton

Tel: +27 (0) 11 269 3000 Telefax: +27 (0) 11 269 3116

OTHER MINERAL-RELATED ORGANISATIONS

Aggregate and Sand Producers Association of South Africa (ASPASA) www.aspasa.co.za

PO Box 61809 2107 Marshalltown Chamber of Mines Building

5 Hollard Street Marshalltown Johannesburg

Tel: +27 (0) 11 498 7265 Telefax: +27 (0)11 498 7269

Chamber of Mines of South Africa

PO Box 61809 www.bullion.org.za

2107 Marshalltown

Cnr Sauer & 71 Marshall Street

Marshalltown Johannesburg

Tel: +27 (0) 11 498 7100 Telefax: +27 (0) 11 834 1884

South African Mining Development Association (SAMDA) PO Box 2236 www.samda.co.za

2041, Houghton

ent Association (SAMDA) 7 & 9 Keyes Avenue www.samda.co.za 2nd Floor, Parklands Centre

2196, Rosebank

Tel: +27 (0) 11 447 0404 Telefax: +27 (0) 11 447 7608
