REPORT R39/2009

INVESTMENT IN A SELECTION OF SOUTH AFRICA'S MINERAL SECTOR

DIRECTORATE: MINERAL ECONOMICS





mineral resources

Department: Mineral Resources **REPUBLIC OF SOUTH AFRICA**

REPORT R39/2009

INVESTMENT IN A SELECTION OF SOUTH AFRICA'S MINERAL SECTOR

DIRECTORATE: MINERAL ECONOMICS

Compiled by: Tshepo Tjatjie

Issued by and obtainable from The Director: Mineral Economics, Trevenna Campus, 70 Meintjies Street, Sunnyside Private Bag X59, Arcadia 0001 **Telephone (012) 444-3536** Website: http://www.dmr.gov.za

DEPARTMENT OF MINERAL RESOURCES

Director-General

MINERAL POLICY AND PROMOTION BRANCH

Acting Deputy Director-General

MINERAL PROMOTION CHIEF DIRECTORATE

Chief Director

DIRECTORATE MINERAL ECONOMICS

Acting Director

Deputy Director: Special Studies

THIS, THE FIFTH EDITION, PUBLISHED IN NOVEMBER 2009

ISBN: 978-1-919927-96-1

Ms. N Dlambulo

COPYRIGHT RESERVED

Mr. P Mwape

Mr. M Mabuza

Adv. S Nogxina

NAIE

Dr. S Ndabezitha

DISCLAIMER & COPYRIGHT

WHEREAS THE GREATEST CARE HAS BEEN TAKEN IN THE COMPILATION OF THE CONTENTS OF THIS PUBLICATION, THE DEPARTMENT OF MINERAL RESOURCES DOES NOT HOLD ITSELF RESPONSIBLE FOR ANY ERRORS OR OMISSIONS

CONTENTS

GI	ENERAL OVERVIEW	III
1.	Introduction	1
2.	Newly committed mineral related projects	2
	Gold	3
	Platinum	3
	Other Minerals	4
	Processed minerals	5
3.	Potential mineral related projects	6
	Gold	6
3.	.2 Platinum	7
3.	.3 Other minerals	7
3.	.4 Processed Minerals	7

4. Conclusion 10

LIST OF TABLES

TABLE	NAME	PAGE
Table 1	Committed projects	2
Table 2	Gold newly committed projects	3
Table 3	Platinum group metals newly committed projects	3
Table 4	Other Minerals newly committed projects	4
Table 5	Processed Minerals newly committed projects	5
Table 6	Potential projects	6
Table 7	Gold potential projects	6
Table 8	Platinum group metals potential projects	7
Table 9	Processed Minerals potential projects	7

LIST OF FIGURES

FIGURE	FIGURE NAME	
Figure 1	Committed projects by sector	8
Figure 2	Potential projects be sector	8
Figure 3	Committed projects by province	9

GENERAL OVERVIEW

In this report, newly committed mineral related projects refer to mineral or mining projects to which funds have already been committed and are being spent to advance these projects. Potential mineral related projects refer to projects to which development funds have not yet been committed but feasibility studies have been carried out to quantify required funds for development of these projects. The figures supplied refer to the situation as at August 2009.

There were twenty five newly committed mineral related projects reported in South Africa in August 2009, down by thirty three from 2008. Of the twenty five reported projects, only nineteen had estimated costs amounting to R 51.6 billion (table 1). Only six potential projects were reported during the period under review, down by sixteen from 2008. Of the six projects, three had estimated costs amounting to R667 million (table 2)

The current global economic meltdown has put the mining industry under a lot of strain. Most investors in off-shore markets have also continued to shun commodities, playing a wait and see game. Overall earnings by mining houses have plummeted with a number of mines laying off workers and putting on hold some of the expansion projects. In South Africa, four major financiers, Standard Bank, Ned bank, IDC, and Investec reported a decline in the total funds channelled to mining activities. In 2004 more than R10 billion was used by IDC and Standard Bank on mining investments, but only R2, 5 billion was approved in 2008 by the two institutions. Some projects were shelved by the mining companies as demand in most mineral commodities declined, while in some cases the financiers refused funding due to risks such as inability to service debt.

While some prominent economists continue to paint a gloomy picture of prospects for the global economy, predicting a much longer and deeper slump than it is generally expected, there seems to be hope as the powerful nations contemplate injecting some stimulants into their economies.

1. INTRODUCTION

South Africa's large diversity of mineral resources means that, companies have access to a wide range of mineral investment opportunities. The country is recognized worldwide as a leading and reliable supplier of a large variety of minerals and mineral products of consistently high quality. In 2008, some 53 different minerals were produced from 1 515 mines and quarries. Foreign and local companies have long recognized South Africa's mineral potential and have been contributing significantly to both exploration and development projects.

This report focuses on available investment in platinum group metals (PGM's), gold, some other noted few commodities and mineral processing facilities at the time of publication. Bearing in mind that South Africa produces over 50 different mineral products, this is not a full reflection of investment in the sector. A comprehensive method of collecting and monitoring investment inflows is being sort to enhance the report.

2. NEWLY COMMITTED MINERAL RELATED PROJECTS.

Table 1

Of the R 51 569 million worth of known investment in newly committed projects in South Africa as at August 2009, an amount of R 18 344 million is earmarked for primary mineral projects and R 33 225 million for minerals processing projects.

TABLE 1

Sector	Cost R'million	As percentage of primary minerals	As percentage of total minerals
Primary	18 571	100	35.9
Gold Platinum	137 90	0.7 0.5	0.3 0.2
Other	18 344	98.8	35.5
Processed Minerals	33 225		64.1
TOTAL	51 796		100

NEWLY COMMITTED MINERAL-RELATED PROJECTS 2009

2.1 GOLD

Only 6 gold related projects have been committed by South Africa's gold producers in the year 2009. Of these, 4 projects had costs indicated at the time of publishing this report. The total cost of the 4 projects amounts to R 136.8 million.

(Table 2)

Holding	Mine / Project	Province	Description	Cost (R	Completion
Company				Mill)	
Mintails	Mogale	Gauteng	Slimes Phase 1	105.5	2009
Mintails	Mogale	Gauteng	Slimes Phase 2	8.2	2009
Mintails	Mogale	Gauteng	Sand circuit	10.2	2009
			upgrade		
Mintails	Far East Rand	Gauteng	Pre-feasibility	Unknown	Unknown
			study		
New Dawn	Blue Dot	North West	Re-opening	13	Unknown
Mining			mine		
Wits Gold	De Bron	Free State	Pre-feasibility	Unknown	2009
			study		
TOTAL				136.8	

2.2 PLATINUM GROUP METALS (PGM'S)

South Africa's platinum producers committed some seven known PGM's related projects in the year 2009. Only one project has indicated cost amounting to R 90 million at the time of publishing.

(Table 3)

Holding	Mine / Project	Province	Description	Cost (R	Completion
Company				Mill)	
Anglo Platinum	Der Brochen	Mpumalanga	Richmond dam	90	Unknown
Anglo Platinum	Rustenburg	North West	Waterval	Unknown	2012
	section		replacement		
Anglo Platinum	Zandspruit	North West	Exploration	Unknown	Unknown
Aquarius	Everest	Mpumalanga	New mine	Unknown	Unknown
Platinum					
Braemore	Hydrometallurgical	Gauteng	Construction	Unknown	Unknown
	refining plant				
Platifields	Tigerpoort	Limpopo	Exploration	Unknown	Unknown
Sylvania	Everest North	Mpumalanga	New Mine	Unknown	Unknown
Resources					
TOTAL				90	

2.3 OTHER MINERALS

There were four coal projects, three manganese, one uranium and one diamond projects recorded during the period covered in this report. The total cost of these projects amounts to R 18 343 million. The following were noted as significant;

- BHP Billiton's Klipspruit coal expansion project worth R6 500 million in Richards Bay.
- ArcelorMittal's Kalagadi manganese operation expansion valued at R4 200 million in the Eastern Cape.

Holding	Mine / Project	Province	Description	Cost (R Mill)	Completion
Company					
Arcelor Mittal /	New Mine	Eastern	New	400.2	Unknown
Kalagadi		Cape	Manganese		
Petra	New Mine	Northern	Re-opening	78.5	Unknown
Diamonds		Cape	of old mine		
Anglo	Anglo Inyozi	Mpumalanga	Expansion of	3500	Unknown
American			coal mine		
Arcelor Mittal	Kalagadi	Eastern	Expansion	4200	Unknown
		Cape			
BHP Billiton	Douglas	Mpumalanga	Expansion	975	Unknown
	Middleburg				
BHP Billiton	Hotazel	Eastern	Expansion	750	Unknown
	Manganese	Cape			
BHP Billiton	Klipspruit Coal	Mpumalanga	Expansion	6500	Unknown
First Uranium	Buffelsfontein	North West	Feasibility	1800	Unknown
Corporation					
South African	Umlabu	Mpumalanga	Feasibility	140	Unknown
Coal Mining	Colliery				
TOTAL				18343.7	

(7	a	h	le	4)
L	'	a		C	T)

2.4 PROCESSED MINERALS

Three "newly committed" mineral processing projects amounting to R 33 225 million were reported in the period covered in this report.

(Table 5)

Holding	Mine / Project	Province	Description	Cost (R Mill)	Completion
Company					
Alcan	New Smelter	Eastern	Aluminium	20000	Unknown
		Cape	Smelter		
Rio Tinto /	Coega	Eastern	Manufacturing	3025	Unknown
BHP Billiton	Aluminium	Cape			
	Smelter				
Rio Tinto /	Richards Bay	Kwazulu	Tailings	10200	Unknown
BHP Billiton	Minerals	Natal	treatment		
TOTAL				33225	

3. POTENTIAL MINERAL RELATED PROJECTS.

Table.6

During the period under review, an estimated amount of R 667 million was earmarked for potential primary mineral-related projects. As illustrated in summary tables, primary minerals accounted for 57 percent of the investment in potential projects, while 8 percent went to processed minerals.

TABLE 6

Sector	Cost R'million	As percentage of primary minerals	As percentage of total minerals
Primary	667	100	100
Gold	380	100	57
Platinum	0	0	0
Other	0	0	0
Processed Minerals	287		43
TOTAL	21 959		100

POTENTIAL MINERAL-RELATED PROJECTS 2009

3.1 GOLD

Of the two identified projects only one has cost indicated, amounting to R380 million. (*Table 7*)

Holding	Mine /	Province	Description	Cost (R Mill)	Completion
Company	Project				
Mintails	Mogale	Gauteng	Slimes Phase 2	380	Unknown
Wits Gold	De Bron	Free State	New Mine	Unknown	Unknown
TOTAL				380	

3.2 PLATINUM

Due to the fact that most of the potential platinum-group-metals projects are rapidly converted to committed projects, only one project was recorded this time around and no cost was attached to it.

(Table 8)

Holding	Mine / Project	Province	Description	Cost (R Mill)	Completion
Company					
Anglo Platinum	Union Section	Limpopo	3 S UG2	Unknown	Unknown
			decline		
			(phase 2)		
TOTAL					

3.3 OTHER MINERALS

At the time of publishing this booklet, no projects were recorded under this category.

3.4 PROCESSED MINERALS

Three projects were recorded under this category with two of them with indicated costs amounting to R287 million.

(Table 9)

Holding	Mine /	Province	Description	Cost (R Mill)	Completion
Company	Project				
Pan African	Phoenix	North West	New plant	105	2010
Resources					

Mintails	Mogale	Gauteng	New gold	Unknown	Unknown
			plant		
Mintails	Far East	Gauteng	Gold plant	182	Unknown
	Rand				
TOTAL				287	

FIGURE 1

Newly Committed Mineral Related Projects by Sector - 2009



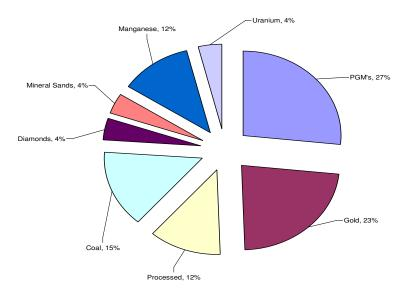


FIGURE 2

Potential Mineral Related Projects by Sector- 2009

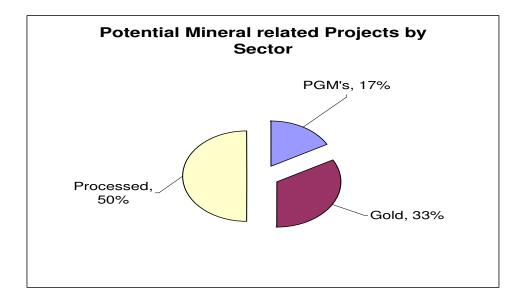
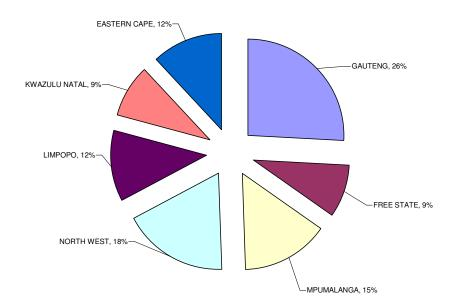


FIGURE.3 Newly Committed Mineral Related Projects by Province- 2009

Newly Committed Mineral related Projects by Province



4. CONCLUSION

Although R 51 569 million and R 667 million were earmarked for committed and potential projects respectively, only R4, 2 million (new manganese mine in the Eastern Cape Province) was for a new mine. This further demonstrates that investors are still holding on to their money until after the current economic crisis. It should also be noted that investors are now looking for high grade and shallow deposits in countries outside South Africa, especially in the gold sector.